# **SAN JUAN COUNTY**





Population: 15,740

Area: 175 miles<sup>2</sup>

Households: 7,963

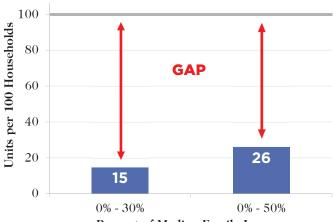
Median Family Income: \$65,800

Low-income Renter Households: 1,375

Subsidized Housing Units: 202

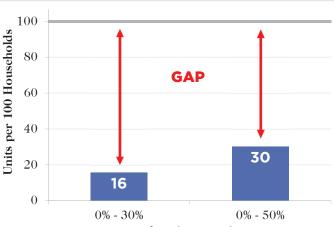
# Affordable Housing Gap

Affordable and Available Housing Units for Every 100 Households



Percent of Median Family Income


# Forecasted Affordable and Available Housing Units for Every 100 Households in 2019



Percent of Median Family Income

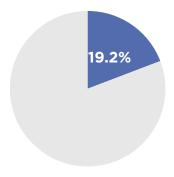
# **Housing Market**

How Much of the Median Family Income (MFI) Must a Household Earn to Afford Rent?



How Much of the Housing Stock Can the Median Family Income Afford to Buy?

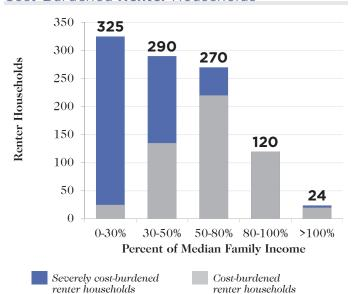
Maximum Affordable Home Value: \$282,779



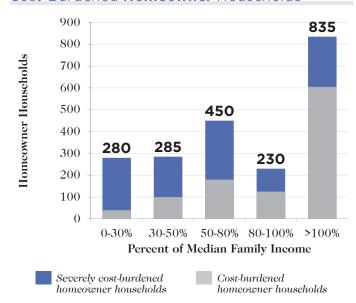
■ % of owner-occupied homes that are affordable

## Cost Burden

#### Cost-Burdened Renter Households

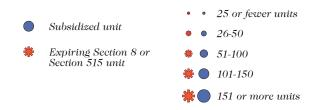


### Cost-Burdened Homeowner Households



# Subsidized Housing Inventory

Subsidized Housing Units, Including Those That Are Scheduled to Expire by 2017

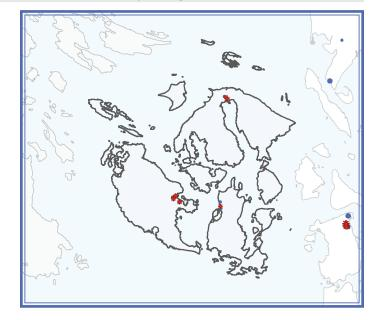




Sites: 12

Units: 202

Section 8/Section 515 units set to expire by 2017: 171



### Are There Enough Subsidized Units for Eligible Renter Households at Different Income Thresholds?

% of Median Family Income	Renter Households	Subsidized Units for Which They Are Eligible* # %		Units per 100 Households
0% - 30%	420	106	100.0%	25
30% - 50%	485	103	97.2%	21
50% - 80%	470	0	0.0%	0
80% - 100%	315	0	0.0%	0

<sup>\*</sup> Income eligibility was not available for all units in the inventory