LEWIS COUNTY



- Population: 75,399
- Area: 2,438 miles²
- Households: 29,486

100

80

60

40

20

0

Units per 100 Households

- S Median Family Income: \$56,500
- Low-income Renter Households: 5,335

Forecasted Affordable and Available Housing

GAP

Percent of Median Family Income

43

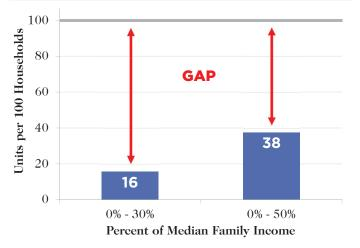
0% - 50%

Units for Every 100 Households in 2019

Subsidized Housing Units: 1,228

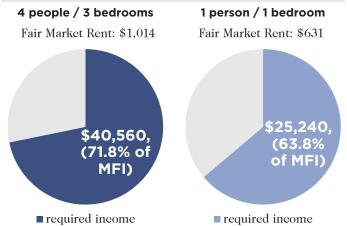
Affordable Housing Gap

Affordable and Available Housing Units for Every 100 Households



Housing Market

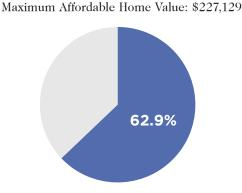
How Much of the Median Family Income (MFI) Must a Household Earn to Afford Rent?



How Much of the Housing Stock Can the Median Family Income Afford to Buy?

16

0% - 30%



■ % of owner-occupied homes that are affordable

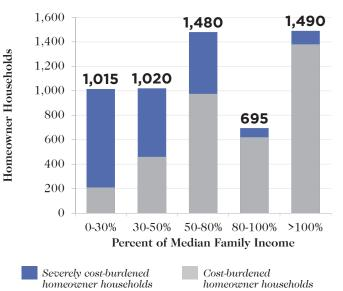
Affordable Housing Advisory Board – 2015 Housing Needs Assessment

Cost Burden

Cost-Burdened Renter Households

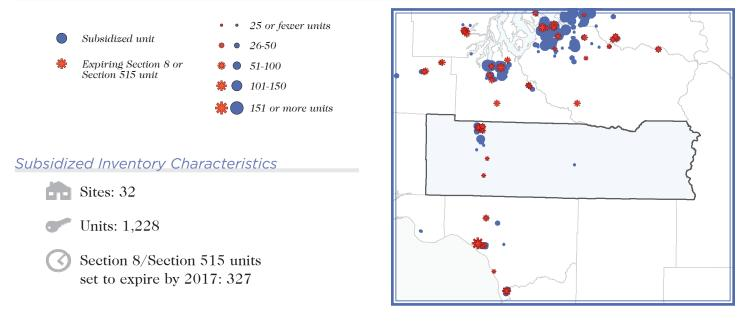
1.400 1,230 1,155 1,200 **Renter Households** 1,050 1,000 800 600 400 210 145 200 0 0-30% 30-50% 50-80% 80-100% >100% Percent of Median Family Income Severely cost-burdened Cost-burdened renter households renter households

Cost-Burdened Homeowner Households



Subsidized Housing Inventory

Subsidized Housing Units, Including Those That Are Scheduled to Expire by 2017



Are There Enough Subsidized Units for Eligible Renter Households at Different Income Thresholds?

% of Median Family Income	Renter Households	Subsidized Units for Which They Are Eligible*		Units per 100 Households
		#	%	Housellolus
0% - 30%	1,525	996	100.0%	65
30% - 50%	1,530	561	56.3%	37
50% - 80%	2,280	43	4.3%	2
80% - 100%	1,040	0	0.0%	0

* Income eligibility was not available for all units in the inventory

Affordable Housing Advisory Board – 2015 Housing Needs Assessment